PIPER

WATERLINE PLACE
WILLIAMSTOWN 3016



Make your mark at Piper.

Waterline Place introduces a new benchmark in sophistication, a vibrant new precinct and the best of Williamstown apartment and townhome living.

The newest addition to the ever-growing Waterline Place community is Piper, designed with modern living in mind across an exclusive collection of ten three-storey townhomes and four loft inspired residences to offer two different living options.

The inspiration behind the name harks back to one of Williamstown's earliest settlers and well-known local personality Mr Richard Piper who was also the postmaster of the Williamstown Post Office, one of the first built in 1800's Victoria.

With over 85 years of history, AVJennings is also a proud part of the Australian community, known for quality, contemporary design and impeccable craftsmanship. The Piper Townhomes are no exception.

AVJennings[®]

An urban lifestyle by the water.

The embodiment of coastal living with a cosmopolitan edge, Piper Townhomes benefit from an envious location with the best of Williamstown moments from your door. From here it's only a short walk by the water to experience shopping, dining, recreation and culture of the area's celebrated village life.

Williamstown also offers the ideal place to call home. Boasting multiple connections to the Melbourne CBD including trains and ferries yet it's a world away with an unmistakeable relaxed, water side lifestyle of its own.



BE IN THE CITY IN 25 MINUTES BY TRAIN




TAKE A SCENIC RIDE ALONG THE HOBSONS BAY BIKE TRAIL



WALK TO BUZZING NELSON PLACE FOR LOCAL CAFÉS & RETAIL



DRIVE TO THE CITY &
GREATER MELBOURNE VIA
THE WEST GATE FREEWAY













Everything at your door.

A waterside address with urban soul. A timeless location with youthful energy. Williamstown is known for its relaxed lifestyle indoors and out.

From Piper, your morning coffee isn't far away on bustling Nelson Place. You'll soon discover your favourite café, your favourite places to meet friends over dinner and drinks, and your favourite parks and beaches for time in the sunshine.





An address on prestigious Nelson Place.

The nine townhomes facing Nelson Place are an extension of the neighbouring Lonsdale and Lysander townhomes, continuing the bluestone and angled roofline theme that mimics traditional local cottages and industrial buildings of the past to blend in with the established architectural character of the area.

Where the living is easy.

Facing Nelson Pace, Piper townhomes have been carefully considered and designed for living with beautifully appointed finishes. They are low-maintenance and family-ready homes with flexible spaces and generous covered outdoor areas perfect for alfresco entertaining.

Across the expansive living areas, bedrooms and bathrooms, these contemporary homes are bright, airy and bathed in natural light. The warm hues and subtle textures are accented by luxury touches such as reconstituted stone bench tops and sleek Smeg appliances in the kitchen.





Your private sanctuary.

The design of the Piper townhomes is all about maximising space and light. The master bedrooms feature soaring ceilings, full height windows and built-in-robes, while bathrooms come with intelligent storage solutions. Frameless glass shower screens in the ensuite, elegant vanities and deep baths complete the picture of the perfect place to retreat and relax.





Cool hues with a modern scandinavian appeal.



Blonde.

- 1. Paint, Walls
- 2. Paint, Trims
- 3. Laminate, Kitchen, Bathroom And Laundry Cupboards
- 4. Timber Flooring, European Oak, Light Oak
- 5. Wall Tile, Laundry, Gloss
- Floor and Wall Tile, Bathroom, Ensuite,
 Powder and Laundry

- 7. Reconstituted Stone, Benchtop
- 8. Splashback Tile, Laundry
- 9. Mirror Splashback, Kitchen
- 10. 100% Wool Carpet
- 11. Laminate, Kitchen Overhead Cupboards

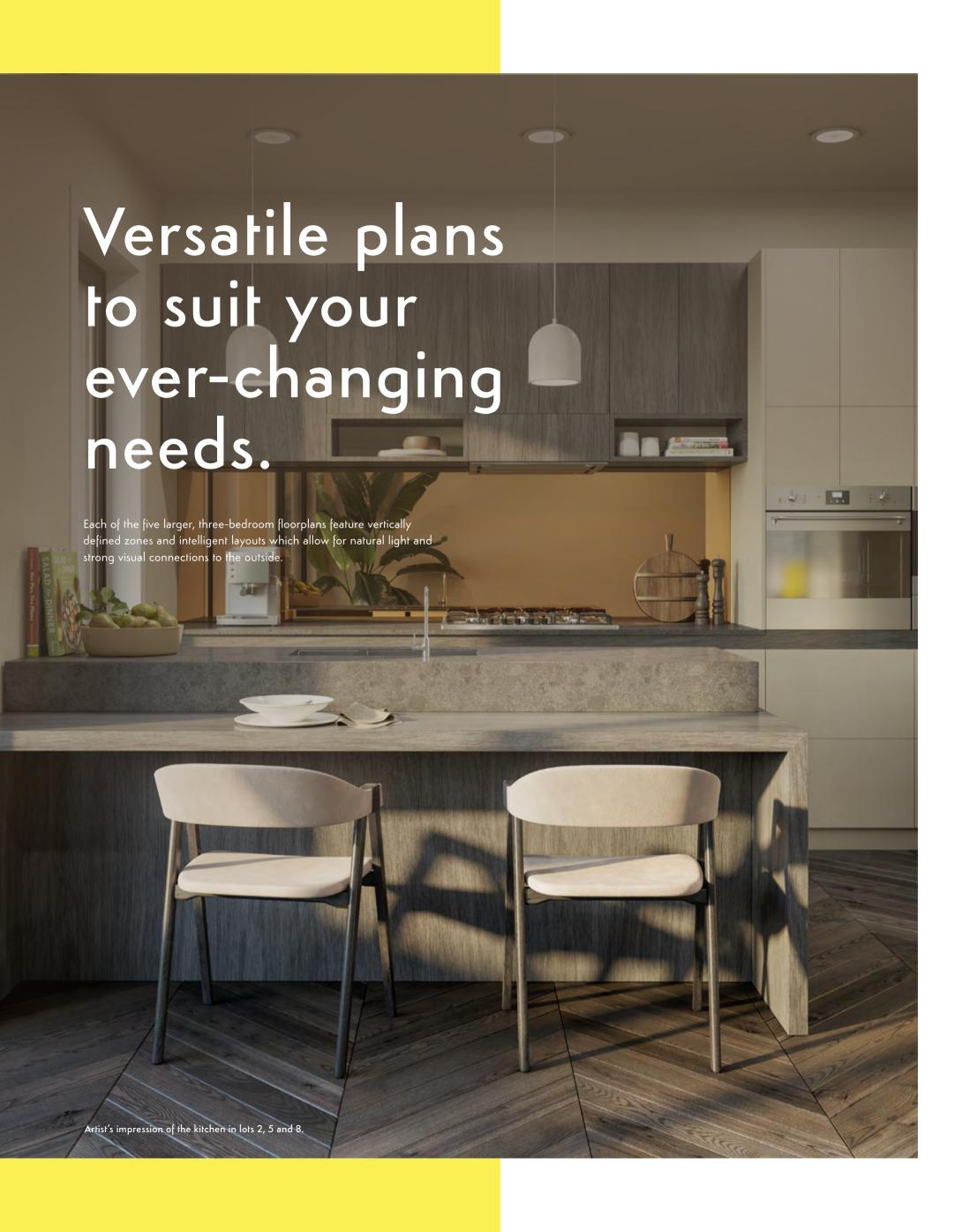
Deep, warm materials to create a cozy ambience.



Smoke.

- Floor and Wall Tile, Bathroom, Ensuite, Powder and Laundry
- Reconstituted Stone Benchtop, Kitchen, Bathroom, Ensuite
- 3. Splashback Tile, Laundry
- 4. Mirror Splashback, Kitchen, Bronze Tint
- 5. Timber Flooring, European Oak, Dark Oak

- 6. Wall Tile, Laundry, Gloss
- 7. 100% Wool Carpet
- 8. Laminate, Laundry, Benchtop and Cupboards
- 9. Laminate, Kitchen Overhead Cupboards
- 10. Paint, Trims
- 11. Paint, Walls
- 12. Laminate, Kitchen, Bathroom, Laundry Cupboards



Townhome | TYPE 1.1

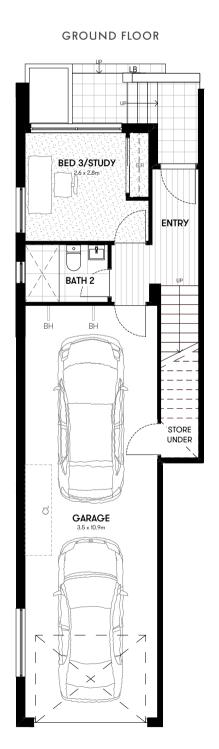
□ 1 □ 3 □ 3 □ 2

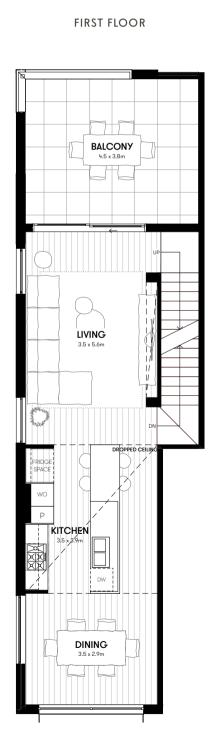
	Internal (m²)	Outdoor (m²)	Total (m²)
Ground Floor	27	8	35
Level 1	57	20	77
Level 2	68	-	68
Garage	-	-	41
Total (Ex. Garage)	152	28	180

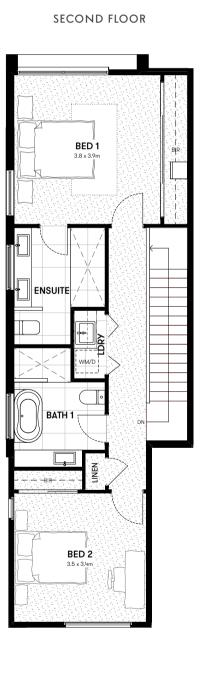
NETSON brace NETSON brace

WATERLINE PLACE

LOT 14 LOT 13 LOT 12 LOT 11







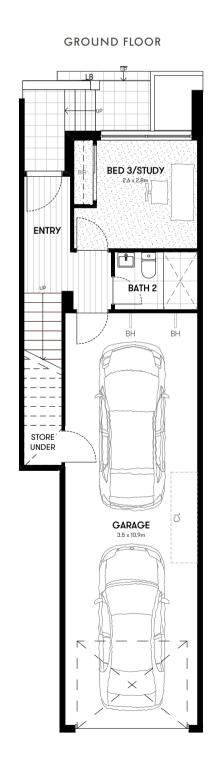
1:100 Scale

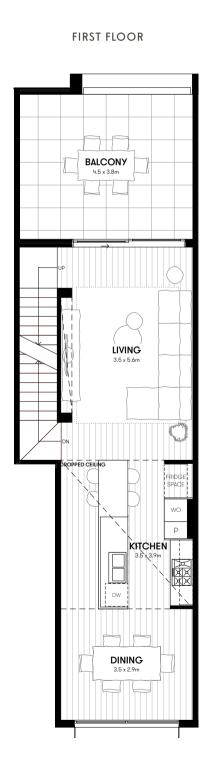
Townhome | TYPE 1.2

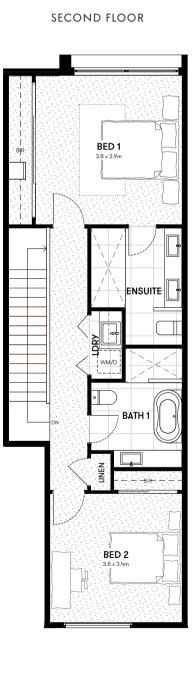
□ 1 □ 3 □ 3 □ 2

	Internal (m²)	Outdoor (m²)	Total (m²)
Ground Floor	27	8	35
Level 1	56	20	76
Level 2	67	-	67
Garage	-	-	42
Total (Ex. Garage)	150	28	178

WATERLINE PLACE





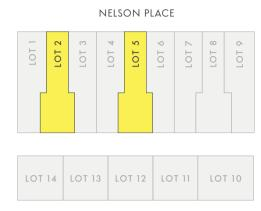


1:100 Scale

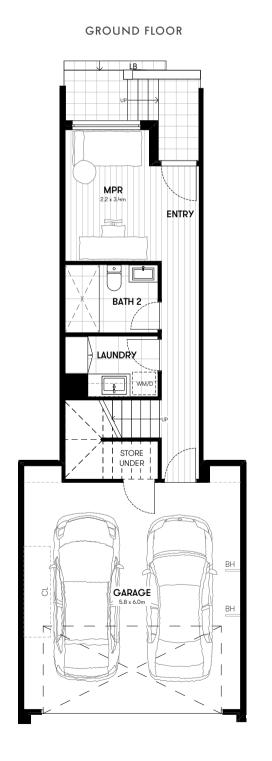
Townhome | TYPE 2.1

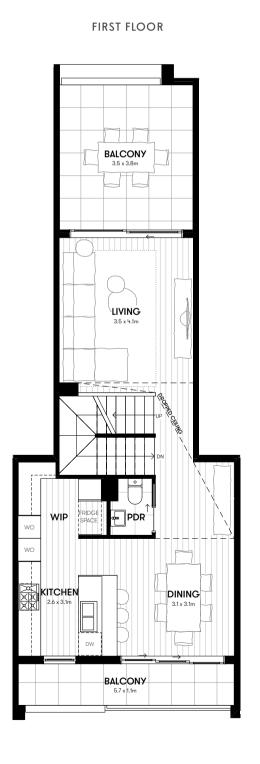
□ 2 □ 3 □ 3.5 □ 2

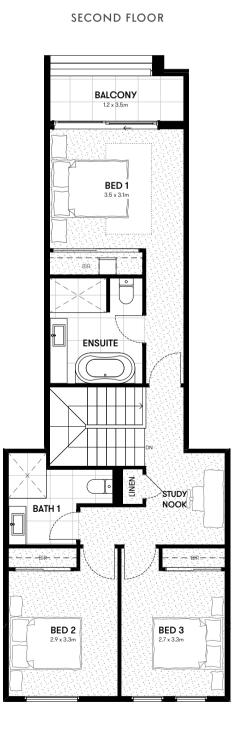
	Internal (m²)	Outdoor (m²)	Total (m²)
Ground Floor	36	7	43
Level 1	56	22	88
Level 2	74	5	79
Garage	-	-	38
Total (Ex. Garage)	166	34	200



WATERLINE PLACE







1:100 Scale

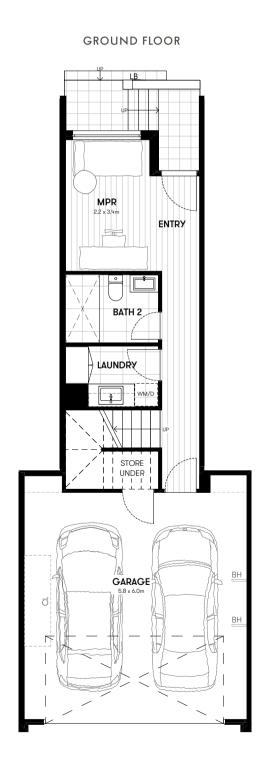
Townhome | TYPE 2.2

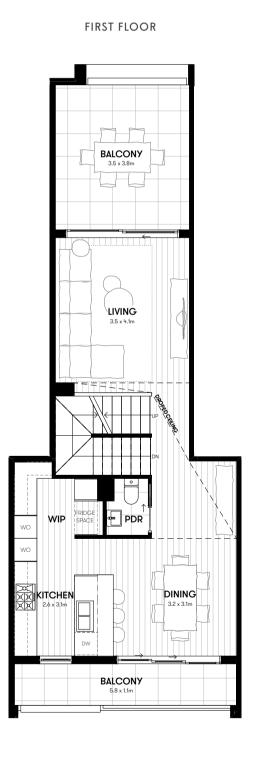
□ 2 □ 3 □ 3.5 □ 2

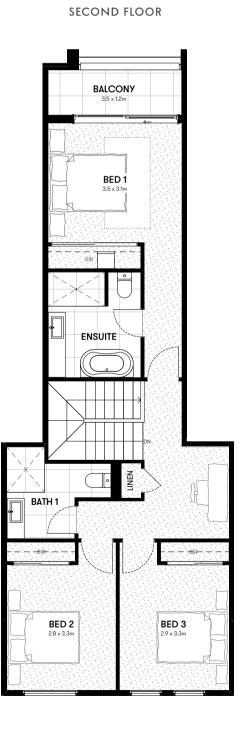
	Internal (m²)	Outdoor (m²)	Total (m²)
Ground Floor	36	7	43
Level 1	57	23	80
Level 2	74	5	79
Garage	-	-	38
Total (Ex. Garage)	167	35	202

LOT 14	LOT 13	LOT 12	LOT 11	LOT 10

WATERLINE PLACE







1:100 Scale

Townhome | TYPE 1.3

□ 1 □ 3 □ 3 □ 2

	Internal (m²)	Outdoor (m²)	Total (m²)
Ground Floor	27	8	35
Level 1	59	19	78
Level 2	70	-	70
Garage	-	-	44
Total (Ex. Garage)	156	27	183

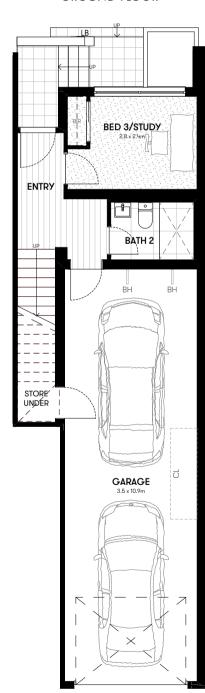
NELSON PLACE



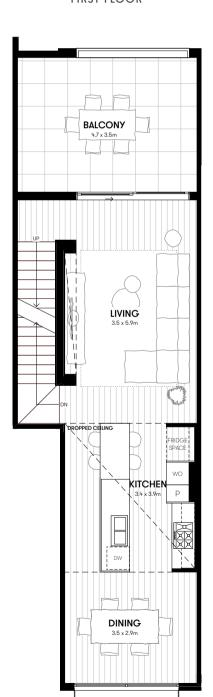
LOT 14	LOT 13	LOT 12	LOT 11	LOT 10	
20114	20110	10112	20111	20110	

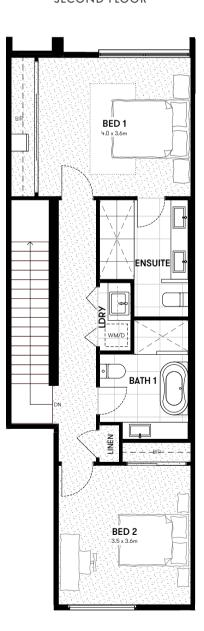
WATERLINE PLACE

GROUND FLOOR



FIRST FLOOR






1:100 Scale



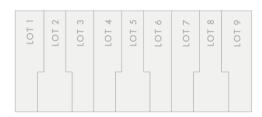
Our selection of floorplans each feature vertically defined zones and intelligent layouts which allow for natural light and visual connections to the outside.



Townhome | TYPE 3.1

	Internal (m²)	Outdoor (m²)	Total (m²)
Ground Floor	29	5	34
Level 1	49	11	60
Level 2	31	-	31
Garage	-	-	25
Total (Ex. Garage)	109	16	125

NELSON PLACE





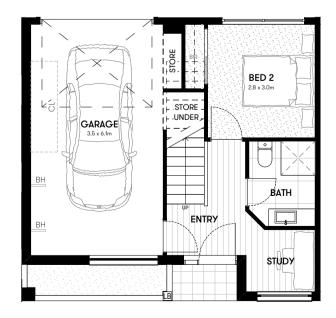
WATERLINE PLACE



FIRST FLOOR



GROUND FLOOR



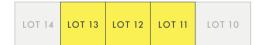
Townhome | TYPE 3.2

□ 1 □ 2.5 □ 2 □ 1

	Internal (m²)	Outdoor (m²)	Total (m²)
Ground Floor	29	5	34
Level 1	48	11	59
Level 2	31	-	31
Garage	-	-	25
Total (Ex. Garage)	108	16	124

NELSON PLACE





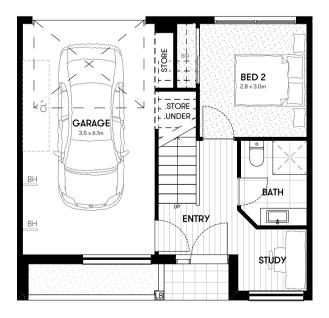
WATERLINE PLACE



FIRST FLOOR



GROUND FLOOR



Townhome | TYPE 4

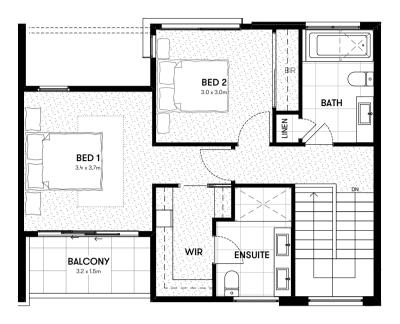
□ 1 □ 3 № 2.5 □ 2

	Internal (m²)	Outdoor (m²)	Total (m²)
Ground Floor	40	6	46
Level 1	61	11	72
Level 2	60	6	66
Garage	-	-	40
Total (Ex. Garage)	161	23	184

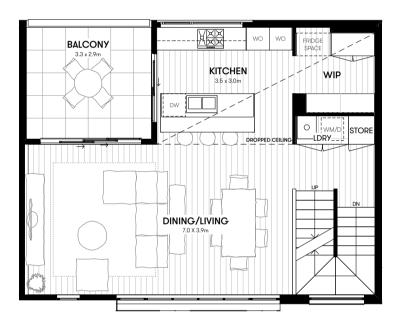
NELSON PLACE



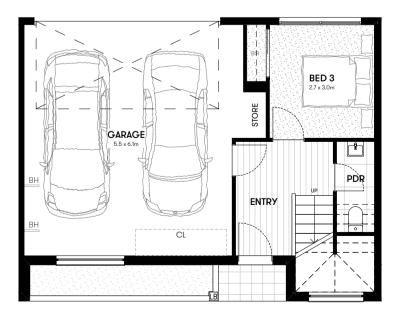
WATERLINE PLACE



FIRST FLOOR



GROUND FLOOR







AVJennings

For over 85 years we've helped build brighter futures by creating communities people want to belong and grow with.

We know everyone has different needs and wishes for the place they live. That's why we offer a range of ways to get the home you want. You can buy a block of land, a finished home, townhome, terrace or apartment. We can work with your builder, or help you choose one.

We also know a home is part of a community, which is why we make sure open spaces, community hubs and pathways are incorporated into every development. It's why we locate our developments close to schools, shops and transport. It's why AVJennings is your community developer.

Sales & Information Centre

For further information please visit our Display Suite located at Corner of Ann Street and Waterline Place, Williamstown.

WATERLINEPLACE.COM.AU

